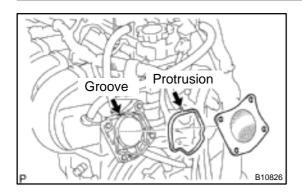
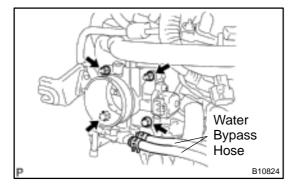
SF19O-01



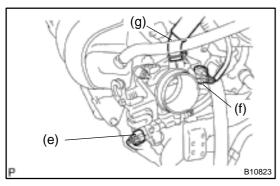
INSTALLATION

- 1. INSTALL THROTTLE BODY
- (a) Install 2 new gaskets to the intake manifold as shown in the illustration.
- (b) Install the accelerator cable bracket to the throttle body with the 2 bolts.



- (c) Install the throttle body with the 2 bolts and 2 nuts bolts.

 Torque: 30 N-m (306 kgf-cm, 22 ft-lbf)
- (d) Connect the 2 water bypass hoses to the throttle body.



- (e) Connect the IAC valve connector.
- (f) Connect the throttle position sensor connector.
- (g) Connect the PCV hose to the throttle body.
- 2. CONNECT ACCELERATOR CABLE
- 3. INSTALL AIR CLEANER HOSE
- 4. INSTALL VSV FOR EVAP
- 5. INSTALL SUSPENSION UPPER BRACE
- 6. FILL RADIATOR WITH ENGINE COOLANT

2000 MR2 (RM760U)

Author: Date: 681